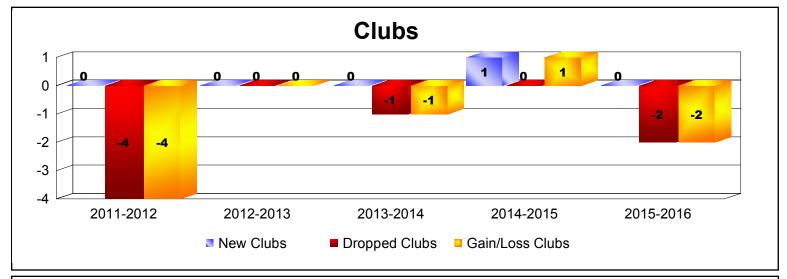
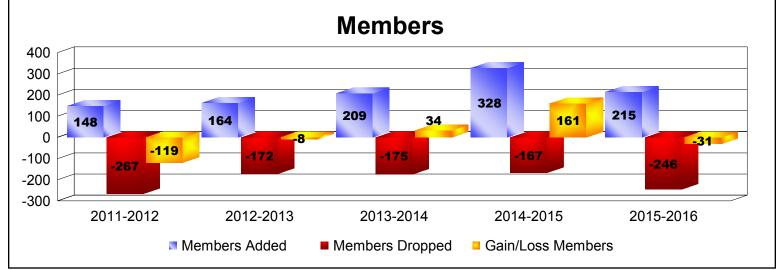
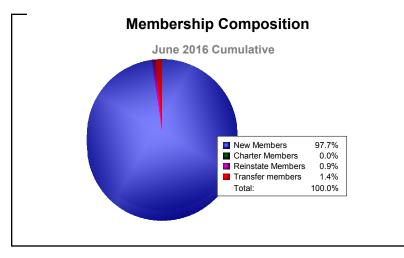
District 331 C

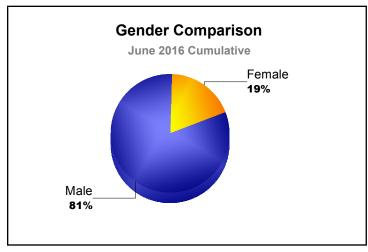
As of June 2016 Cumulative

Year	New Clubs	Dropped Clubs	Gain/ Loss Clubs	New Members	Charter Members	Reinstate Members	Transfer Members	Total Member Added	Total Members Dropped	Gain/ Loss Members
2011-2012	0	-4	-4	145	0	1	2	148	-267	-119
2012-2013	0	0	0	163	0	1	0	164	-172	-8
2013-2014	0	-1	-1	207	0	1	1	209	-175	34
2014-2015	1	0	1	280	42	6	0	328	-167	161
2015-2016	0	-2	-2	210	0	2	3	215	-246	-31
Average	0	-1	-1	201	8	2	1	213	-205	7









MBR0065 Page 1 of 1 9/15/2016 10:43:44AM